

Annual Report of the Evaluation Function, 2022

Robert McCouch, Director of Evaluation

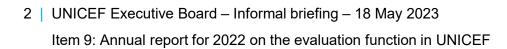
UNICEF Executive Board – Informal briefing – 18 May 2023

Item 9: Annual report for 2022 on the evaluation function in UNICEF

Reference document: E/ICEF/2023/18

Background and context

- Shifts in operating environment
- Vision paper for the evaluation function
- UNEG independent Peer Review
 <u>https://www.unicef.org/evaluation/</u>
- Review and revision of UNICEF evaluation policy (2018)
- Significant progress, new and emerging challenges





Areas of significant progress

- Successful recruitment on key evaluation positions
- Scale-up of innovative evaluation approaches
- Significant advances in national evaluation capacity development
- Significant advances in impact evaluation
- Launch of independent Peer Review and corresponding review and revision of the UNICEF evaluation policy
- Completion of Evaluability assessment and formative evaluation of the UNICEF Strategic Plan, 2022-2025 (in first 6 months of the Strategic Plan 2022-2025)
- 3 | UNICEF Executive Board Informal briefing 18 May 2023 Item 9: Annual report for 2022 on the evaluation function in UNICEF



Other major milestones in 2022

+40%



Number of evaluations managed jointly with other UN agencies between 2021 and 2022

+10%

Number of evaluations covering gender equality between 2021 and 2022

+50%



Number of dedicated evaluations of Level 3 humanitarian response between 2021 and 2022 +3200%

Number of dedicated evaluations of Level 2 humanitarian response between 2021 and 2022





UNDIS The United Nations Disability Inclusion Strategy

Indicator 10

Exceeds Requirements Meets Requirements Approaches Requirements

Areas for improvement in 2023

-2%

+22%



Decrease (from 5 to 3) for Impact Evaluations as a % of all UNICEF evaluations between 2021 and 2022

Decrease (from 3.6 to 3.3) in the quality mean score out of 5 between 2021 and 2022



Number of overdue Evaluation Management Responses (EMRs) (from 5 to 27) between 2021 and 2022



-0.3

Percentage of planned headquarters evaluations completed in 2022





Management Response Timeliness



Timeliness of management response, 2018–2022

Management response submitted

Management response not yet submitted, but 60-day window still open at time of reporting

■ No management response submitted after 60 days

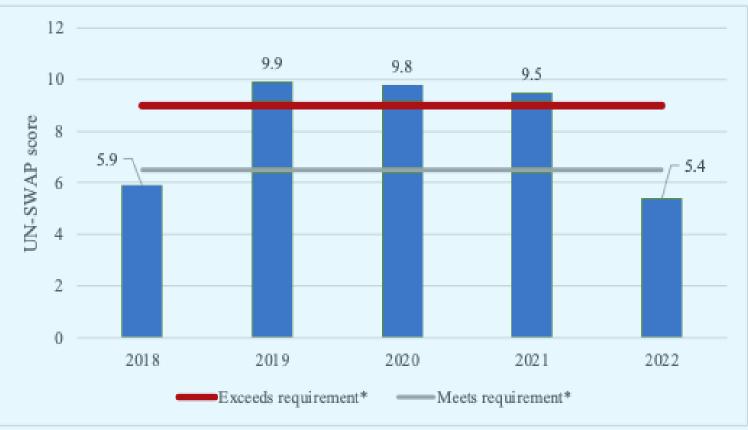
Quality of evaluation



7 | UNICEF Executive Board – Informal briefing – 18 May 2023 | Item 9: Annual report for 2022 on the evaluation function in UNICEF

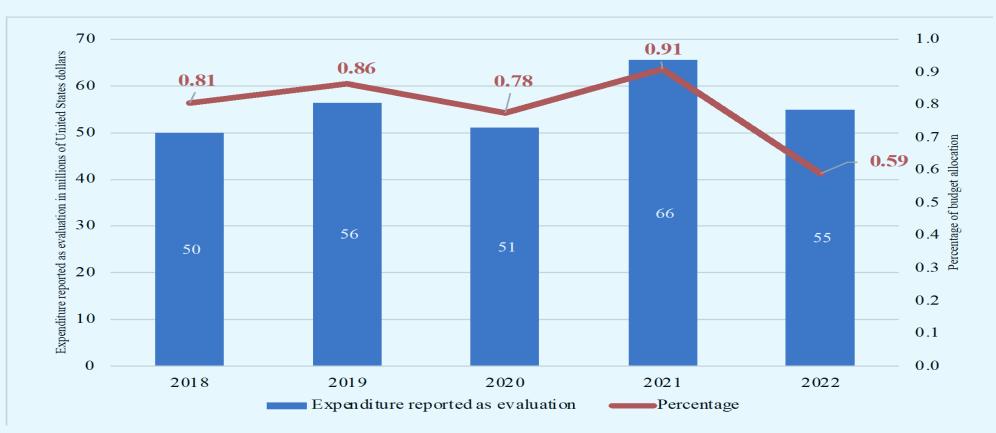
Gender equality and empowerment of women

Evaluation performance under the United Nations System-wide Action Plan on Gender Equality and the Empowerment of Women, 2018–2022



Overall expenditure reported as being related to evaluation

UNICEF expenditure reported as evaluation, in millions of United States dollars and as a percentage of total budget allocation, 2018–2022



Activities reported as evaluation expenditure

Activities reported as evaluation expenditure, by activity type, 2022

Activities	Expenditure (in United States dollars)	Percentage
Activities directly related to evaluation	38,073,275	70%
Data and surveys	3,505,294	6%
Planning and programme reviews	1,755,344	3%
Monitoring	1,294,542	2%
Research	264,703	1%
Evidence generation	612,357	1%
Systems strengthening	4,187,139	8%
Other	5,128,126	9%
Total	54,820,780	100%

10 | UNICEF Executive Board – Informal briefing – 18 May 2023 | Item 9: Annual report for 2022 on the evaluation function in UNICEF

Key priorities in 2023

- 1. Predictable and adequate resourcing for the function
- 2. Enhancing the maturity of the evaluation function in the organization
- 3. Strengthening accountability mechanisms and clarifying roles and responsibilities



11 | UNICEF Executive Board – Informal briefing – 18 May 2023 Item 9: Annual report for 2022 on the evaluation function in UNICEF

unicef @

Thank you.

12 | UNICEF Executive Board – Informal briefing – 18 May 2023 Item 9: Annual report for 2022 on the evaluation function in UNICEF